Solutions for Value Chain development

INNOBIOVC

Interreg

Alpine Space

Co-funded by

the European Union

30.09.2024



This project is co-funded by the European Union through the Interreg Alpine Space programme.



A1.2 Value Chain Generator



4 Workshops held:

- Salzburg, AT with Biz-Up and Salzburg Innovation
- Lombardy, IT with LGCA
- o Heilbronn, DE with WFG
- Bavaria, DE with CCB
- Seperate meetings per cluster to validate data
- One joint virtual workshop on 5th September 2023 with all PP
- D.1.2.3 VCG database updated:
- +800 entites added that are releventat for circular bioeconomy value chains

A1.2 Cumulative Numbers





Biolinks defined potential in leveraging
advanced technologies, local
feedstock/residuals providers and opportunities
for circular value chains

Bavaria & Baden-Württemberg

Both regions stood out with the largest number of Biolinks due to their robust options for applying advanced technologies.

Lombardy -

Exhibits high potential with its "local" technology capabilities. Lacks a sufficient number of firms to apply the local technology effectively.

Partners providing data	Number of Biolinks	Sum of Feedstock	Options of using available tech	Options for using local Tech
Business Upper Austria	5	44	13	0
Anteja Slovenia	4	63	18	0
WFG Baden Wurttemberg	6	11	28	2
ChemieCluster Bayern	7	89	21	3
LGCA	3	0	13	5

Slovenia & Upper Austria -

9 Biolinks

Biolinks

Biolinks

Both shows strong presence of feedstock providers with limited options for utilizing local technologies to transform feedstock into value-added products. Potential for using technology for new circular value chains is high

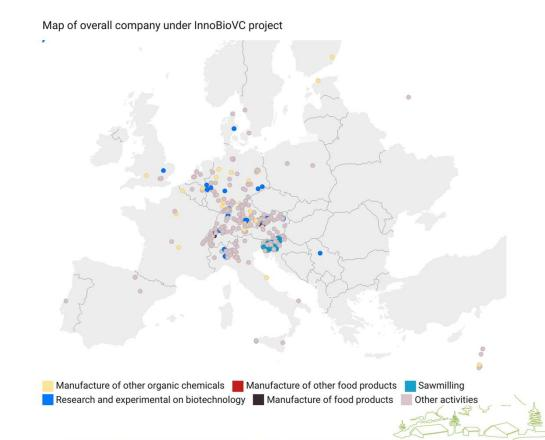


A1.2 Cumulative Numbers



Breakdown of companies collected by region and cluster

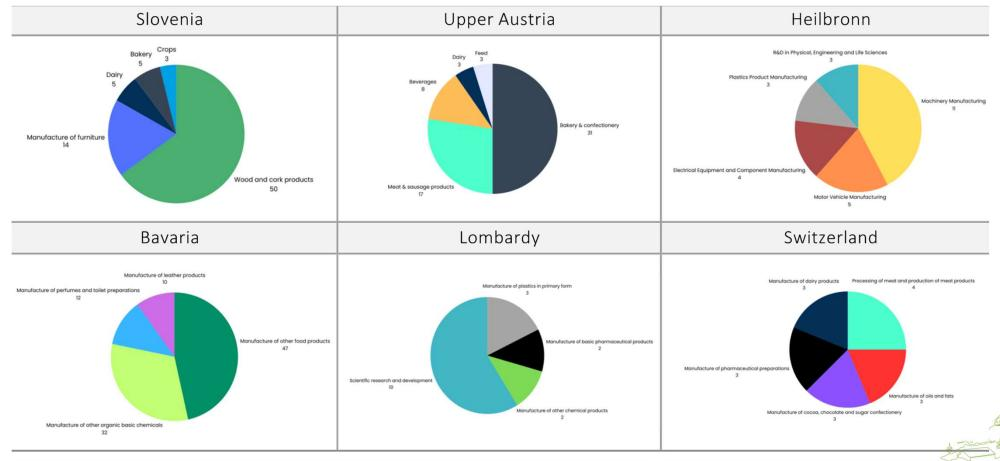
InnoBioVC Project Partner/Cluster	Region	Number Companies	of
Business Upper Austria	Upper Austria	188	
Anteja	Slovenia	216	
Chemie Cluster Bayern	Bayern	149	
WFG Heilbronn	Baden Wurttemberg	69	
Lombardy Green Chemistry Association	Lombardy	34	
School of Engineering and Architecture of Fribourg	Switzerland	69	
Total		725	



A1.2 Cumulative Numbers



Breakdown of the most represented industries by region



A1.2 VCG Slovenia

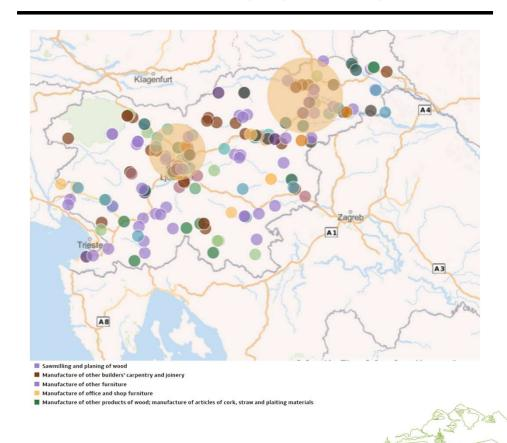


TOP 4 Sector in the Region

Manufacture of other products of wood (9%) Manufacture of office furniture (9%) Manufacture of other furniture (12%) Manufacture of other builders carpentry (29%)

Source: VCG.Al Analysis • Created with Datawrapper

Location of the Company (234 companies)

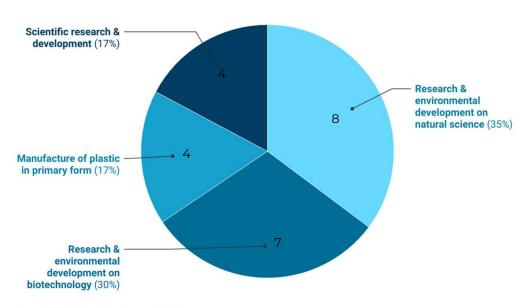


A1.2 LGCA, Italy

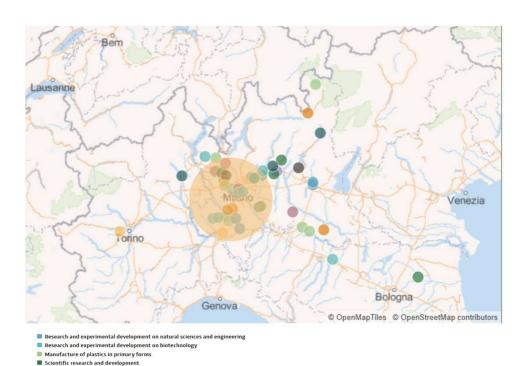


TOP 4 Sector in the Region

Location of the Company (300 companies)



Source: VCG.Al Analysis • Created with Datawrapper

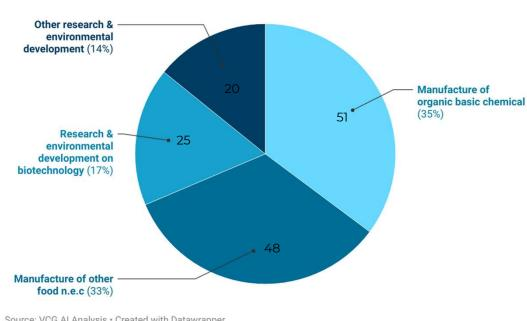


A1.2 CCB, Germany

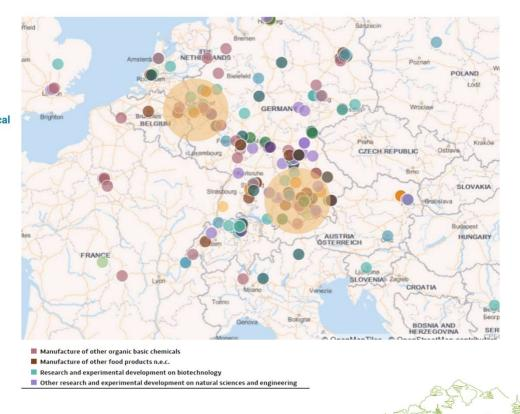


TOP 4 Sector in the Region

Location of the Company (300 companies)



Source: VCG.Al Analysis . Created with Datawrapper



A1.2 Upper Austria

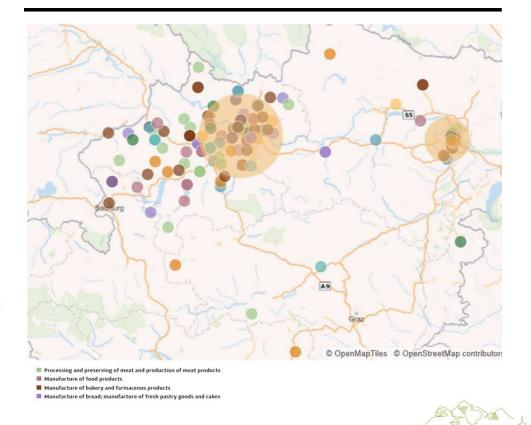


TOP 4 Sector in the Region

Manufacture of bread, fresh pastry (21%) Processing & preserving of meat (32%) Manufacture of bakery (22%) Manufacture of food products (25%)

Source: VCG.Al Analysis • Created with Datawrapper

Location of the Company (159 companies)

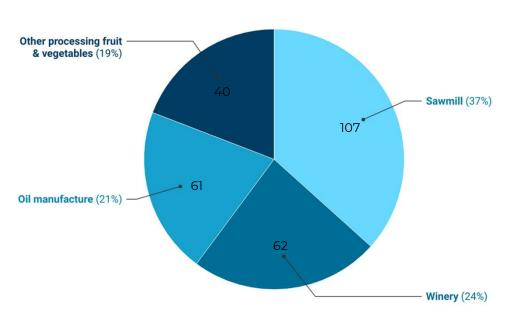


A1.2 National Institute of Chemistry, SI



TOP 4 Sector in the Region

Location of the Company (308 companies)



Sawmilling and planing of wood

Manufacture of wine from grape

Manufacture of oils and fats

Other processing and preserving of fruit and vegetables

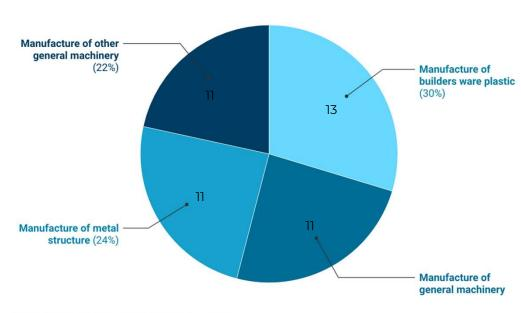
Source: VCG.Al Analysis • Created with Datawrapper

A1.2 Heilbronn, Germany

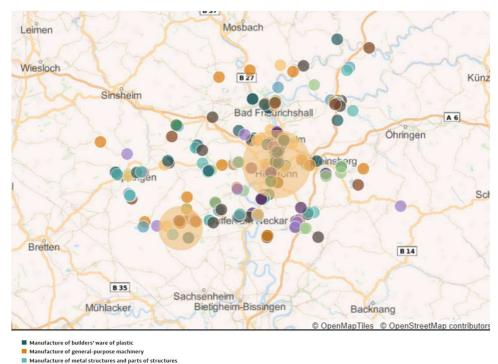


TOP 4 Sector in the Region

Location of the Company (241 companies)



Source: VCG.Al Analysis • Created with Datawrapper



A1.2 Overall INNOBIOVC Region



TOP 4 Sector in the Region

Manufacture of other food products (17%) 54 Sawmill (42%) 63

Source: VCG.Al Analysis . Created with Datawrapper

Oil manufacture (21%)

Location of the Company (1297)

